

Kapsch TrafficCom

Results for Q1 2017/18.

August 30, 2017





Highlights.

- Revenue growth continued, profitability in Q1 under pressure.
- Large new business opportunities are being evaluated or already worked on.
- Activities for securing the core business.
- 17.1% of the shares in TMT (South Africa) handed over to introduce an Employee Participation Scheme Trust.
- Takeover of remaining 67% of SIMEX (Mexico) after the end of the quarter.

Earnings overview.



All figures in EUR mn	Q1		Q1	
unless otherwise stated	2017/18	+/-	2016/17	2016/17
Revenues	164.3	8%	152.3	648.5
EBITDA	15.7	-28%	21.8	77.8
EBITDA margin	10%	-4.7%p	14%	12%
EBIT	11.7	-33%	17.6	60.1
EBIT margin	7%	-4.4%p	12%	9%
Profit before tax (PBT)	9.3	-47%	17.3	60.6
Profit for the period	6.6	-47%	12.4	42.7
Profit for the period attributable to equity holders	6.8	-46%	12.7	43.6
Earnings per share (EPS), in EUR	0.52	-46%	0.97	3.35



Earnings.

EBIT.



All figures in EUR mn unless otherwise stated	Q1 2017/18	+/-	Q1 2016/17
Revenues	164.3	8%	152.3
Other operating income	1.3	-86%	9.2
Changes: finished/unfinished goods & work in progress	0.3	-69%	1.1
Own work capitalized	0.1	-68%	0.4
Cost of materials and other production services	-58.5	-2%	-59.6
Staff costs	-59.9	-12%	-53.5
Amortization and depreciation	-4.0	-4%	-4.2
Other operating expense	-31.9	-14%	-28.1
EBIT	11.7	-33%	17.6
EBIT margin	7%	-4.4%p	12%

Includes EUR 3mn badwill from KTT acquisition and EUR 2.3 mn FX gains.

Operating currency effects of EUR

employees compared to Q1 2016/17.

3.8mn (EUR 2.5mn higher than in previous Q1).

Main reason: Additional 170

Earnings.



Financial result, taxes, non-controlling interests.

Interest income	EUR	0.5 mn
FX gains	EUR	0.4 mn
Other	EUR	0.2 mn
Interest expenses	EUR	-1.7 mn
FX losses	EUR	-1.6 mn
Impairment Q-Free	EUR	0.0 mn

All figures in EUR mn unless otherwise stated	Q1 2017/18	+/-	Q1 2016/17
EBIT	11.7	-33%	17.6
Finance income	1.0	-60%	2.6
Finance costs	-3.4	-15%	-2.9
Financial result	-2.3	_	-0.3
Result before income taxes	9.3	-47%	17.3
Income taxes	-2.6	-46%	-4.9
Tax rate	28.6%	0.2%p	28.4%
Result for the period	6.6	-47%	12.4
Non-controlling interests	-0.2	_	-0.2
Result attributable to equity holders of the firm	6.8	-46%	12.7
Earnings per share (EPS) in EUR	0.52	-46%	0.97

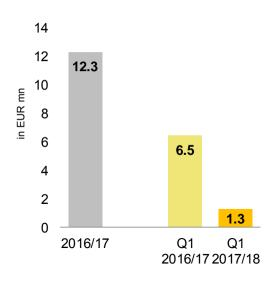
Interest income EUR 1.5 mn FX gains EUR 1.0 mn Other EUR 0.0 mn

Interest expenses EUR -1.1 mn FX losses EUR -0.8 mn Impairment Q-Free EUR -0.8 mn Other EUR -0.2 mn

Other key financials.

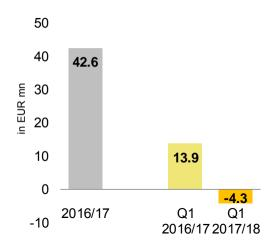


Net investments



Net investments were below the depreciation rate of about EUR 4mn. In Q1 2016/17 investments were higher due to the acquisition of KTT.

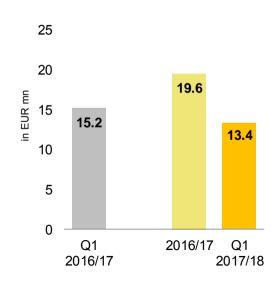
Free cash flow



Negative free cash flow (EUR -4.3 mn); in Q1 2016/17 free cash flow amounted to EUR 13.9mn. Main reasons:

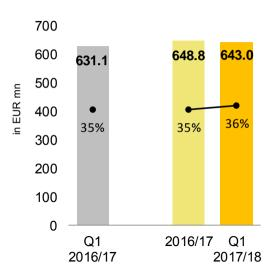
- working capital
- higher income tax payments

Net credit/debt



Still net credit positive (EUR 13.4mn) but amount came down due to the negative free cash flow in Q1.

Balance sheet total and equity ratio



Balance sheet total was stable compared to March 31, 2017. Equity ratio went up by 1%p.

Segment results.

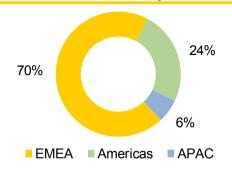
ETC accounts for 75% of total revenues, IMS 25%.



ETC

All figures in EUR mn unless otherwise stated	Q1 2017/18	+/-	Q1 2016/17
Revenues	123.4	9.7%	112.4
EBIT	14.6	-19.3%	1) 18.1
EBIT margin	11.9%	-4.3%p	16.1%

ETC revenue split

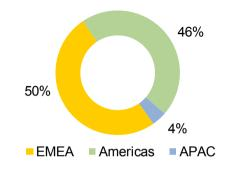


All figures in EUR mn unless otherwise stated	Q1 2017/18	+/-	Q1 2016/17
Design & Build	27.1	36.9%	19.8
Operations	69.8	1.6%	68.7
Components	26.4	10.0%	24.0
Millions of OBUs sold	2.9	3.5%	2.8

IMS

All figures in EUR mn unless otherwise stated	Q1 2017/18	+/-	Q1 2016/17
Revenues	40.9	2.7%	39.8
EBIT	-2.9	-440.6%	2) -0.5
EBIT margin	-7.1%	-5.8%p	-1.4%

IMS revenue split



All figures in EUR mn unless otherwise stated	Q1 2017/18	+/-	Q1 2016/17
Design & Build	18.6	27.4%	14.6
Operations	20.1	-9.9%	22.3
Components	2.2	-22.8%	2.9

¹⁾ Includes badwill of EUR 0.9 million

²⁾ Includes badwill of EUR 2.1 million

Outlook.



FY 2017/18.

- > Revenues continue to grow.
- Challenge to reach last fiscal year's EBIT.
- > Equity ratio should increase following the redemption of the corporate bond in November 2017.

Disclaimer.



This presentation is made by Kapsch TrafficCom AG ("Kapsch TrafficCom") solely for use at this presentation. It is furnished to you solely for your information and its content may not be copied, distributed, disclosed or otherwise be made available, directly or indirectly, to any other person by any recipient, or published, in whole or in part, for any purpose.

The facts and information contained herein are as up to date as is reasonably possible and are subject to revision in the future. Neither Kapsch TrafficCom nor any of its respective directors, officers, employees or advisors nor any other person makes any representation or warranty, express or implied, as to the accuracy, completeness or fairness of the information or opinions contained in this presentation. Neither Kapsch TrafficCom nor any of its respective directors, officers, employees and advisors nor any other person shall have any liability whatsoever for loss howsoever arising, directly or indirectly, from any use of this presentation.

Whilst all reasonable care has been taken to ensure that the facts stated herein are accurate and that the opinions contained herein are fair and reasonable, this document is selective in nature and is intended to provide an introduction to, and overview of, the business of Kapsch TrafficCom. Where any information and statistics are quoted from any external source, such information or statistics should not be interpreted as having been adopted or endorsed by Kapsch TrafficCom as being accurate. We have not independently verified market data provided by third parties or industry or general publications.

This presentation contains forward-looking statements, based on the beliefs and assumptions currently held by the management of Kapsch TrafficCom, which are expressed in good faith and are in its opinion, reasonable. These statements may be identified by words such as "expectation" or "target" and similar expressions, or by their context. Forward-looking statements involve known and unknown risks, uncertainties and other factors, which may cause actual results, financial condition, performance, or achievements of Kapsch TrafficCom, or results of our industry generally, to differ materially from the results, financial condition, performance or achievements expressed or implied by such forward-looking statements.

Given these risks, uncertainties and other factors, recipients of this document are cautioned not to place undue reliance on these forward-looking statements. Kapsch TrafficCom disclaims any obligation to update these forward-looking statements to reflect future events or developments.

This presentation does not constitute or form part of any offer or invitation to sell or issue, or any solicitation of any offer to purchase or subscribe for, any securities of Kapsch TrafficCom in any jurisdiction in which such solicitation, offer or sale would be unlawful, nor shall part, or all, of this presentation form the basis of, or be relied on in connection with, any contract or investment decision in relation to any securities. Any such offers will only be made when a prospectus is published.

This document is directed only at persons (i) who are outside the United Kingdom or (ii) who have professional experience in matters relating to investments falling within Article 19(5) of the Financial Services and Markets Act 2000 (Financial Promotion) Order 2005 (as amended) (the "Order") or (iii) who fall within Article 49(2)(a) to (d) ("high net worth companies, unincorporated associations etc.") of the Order (all such persons together being referred to as "Relevant Persons"). Any person who is not a Relevant Person must not act or rely on this presentation or any of its contents. Any investment or investment activity to which this presentation relates is available only to Relevant Persons and will be engaged in only with Relevant Persons.

The shares have not been and will not be registered under the U.S. Securities Act of 1933, as amended, or any U.S. state securities law.

The distribution of this presentation in other jurisdictions may be restricted by law and persons into whose possession this presentation comes should inform themselves about, and observe, any such restrictions. By accepting this presentation you agree to be bound by the foregoing instructions and restrictions.





Thank you for your attention.

Dr. Ulrike Klemm-Pöttinger

EVP Finance

Kapsch TrafficCom

Kapsch TrafficCom Am Europlatz 2 1120 Vienna, Austria

P: +43 50 811 - 2800

E-Mail: ulrike.klemm-poettinger@kapsch.net

www.kapschtraffic.com

Please Note:

The content of this presentation is the intellectual property of Kapsch TrafficCom AG and all rights are reserved with respect to the copying, reproduction, alteration, utilization, disclosure or transfer of such content to third parties. The foregoing is strictly prohibited without the prior written authorization of Kapsch TrafficCom AG. Product and company names may be registered brand names or protected trademarks of third parties and are only used herein for the sake of clarification and to the advantage of the respective legal owner without the intention of infringing proprietary rights.